
# 7 TIPS ON CLEANING UP YOUR CREDIT REPORT






### Get a Copy of your Credit Report

Start by getting your free credit report. Federal law allows you one credit report each year at no charge from the three major credit reporting companies -- Equifax, TransUnion and Experien. Get yours by clicking here.

# Check for Accuracy

Review the reports carefully. Look for anything that is incomplete or inaccurate. Check out NOLO's handy checklist for tips on what to look for section-by-seciton.



# 03.



## Look for Red Flags


There are no physical class sessions. Lectures and other materials are electronically sent to the student, who will then read them and complete assignments. Students will not have to fight traffic, find parking spaces, leave work early to go to class, or miss important family time.

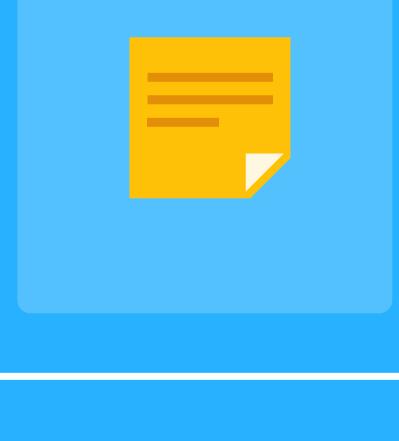
## Remove Negative Information Document everything that is

wrong, inaccurate, outdated, or even information that is missing.

Gather supporting documents and if you need to obtain a letter or document showing you have closed the account.







### Send a detailed dispute letter to the Credit Reporting Agency. You should


Send a Dispute Letter

detail what is wrong and why and include any supporting documentation. Click here for details on how to clean up your credit report. Addresses for each reporting agency are on their websites: Equifax **TransUnion** Experian


### Cleaning up past credit mistakes can take time. It takes most negative information 7 years to be

Be Patient

removed from your credit reports. With certain bankruptcies is can take up to 10 years.



07.



### over time. As you wait, establish smart spending habits, pay down debt

Fresh Start

as quickly as you can, eview your budget for any extra dollars you can use to pay down your debt and build good credit in the long-term by making all payments on time.

The effects of bad credit will lessen

